http://www.tokyu-reit.co.jp/eng/ TSE: 8957



Supplementary Explanatory Material for Notice Concerning Disposition of Domestic Properties (Resona Maruha Building and Ryoshin Harajuku Building)

December 24, 2009

- 1. Realization of maximum value of Resona Maruha Building
- 2. Reduction of risks of application of impairment accounting loss for Ryoshin Harajuku Building and corresponding recovery of investment unit price
- 3. Distribution of (net) capital gain
- 4. Enhancement of revenue-generating potential through replacement of properties (long-term investment management strategy)
- 5. Securing of cash position
 - (1) Competitiveness in acquisitions in real estate investment market
 - (2) Preparing for risk of another credit crunch

Disposition of Resona Maruha Building (1)

1. Summary

	\triangleright	Property Name:	Resona Maruha Building
	\triangleright	Type of Ownership:	(Land) Proprietary ownership <co-ownership 27%="" interest:=""></co-ownership>
			(Building) Compartmentalized ownership comprising exclusive area of 19,542.77m ²
	\triangleright	Disposition Price:	 (Building) Compartmentalized ownership comprising exclusive area of 19,542.77m² 42,000 million yen 23,723 million yen (expected) (amount of difference from disposition price: 18,277 million yen)
	۶	Book Value:	23,723 million yen (expected)
			(amount of difference from disposition price: 18,277 million yen)
	۶	Acquisition Price:	23,260 million yen (acquired on January 15, 2004)
	\triangleright	Purchaser:	Otemachi Development Tokutei Mokuteki Kaisha
			(TMK established by Mitsubishi Estate Co., Ltd. and others)
	\triangleright	Schedule:	Disposition contracted on December 24, 2009 and to be closed on January 15, 2010
2.	Ba	ackground	
	\triangleright	June 2004:	Floor area ratio increased as a result of urban planning change (1,000% \rightarrow 1,300%)
	\triangleright	April 2008:	Acquisition of lower portion by Otemachi Development Tokutei Mokuteki Kaisha,
			and confirmation of Resona Bank, Ltd.'s intention to leave
	۶	March 2011:	Maruha Nichiro Seafoods, Inc.'s fixed-term lease agreement expires
3.	Сс	onsideration of Opt	ons
	۶	Keep under manage	ment: Risk of value decreasing due to obsolescence in correlation with redevelopment of adjacent
			building and other factors; No benefits of value increasing from redevelopment
	۶	Exchange of Assets	As the norm is basically exchange based on appraised value, cannot reap benefits of added value
			from the Property that can not be incorporated in the appraisal
	۶	Hold as <i>sokochi</i> :	Rent (Ground rent) income may possibly fall compared to when held as a building.
	۶	Disposition:	Regarded as a measure to maximize unitholder value by realizing added value from the Property
			and thus was the option selected

4. Disposition Procedures

- > Consider maximization of disposition price and certainty of transaction
- Decide on disposition price through negotiations with Otemachi Development Tokutei Mokuteki Kaisha (holder of right of first \triangleright refusal based on agreement between compartmentalized owners)

TOKYU RE T



5. Reference

Comparison of Transactions of Properties

Property Name	JFE Building	Mitsubishi Research Institute Building	Resona Maruha Building	Asahi Seimei Otemachi Building	AIG Building
Location	1-1-2, Marunouchi, Chiyoda-ku	2-3-6, Otemachi, Chiyoda-ku	1-1-2, Otemachi, Chiyoda-ku	2-6-1, Otemachi, Chiyoda-ku	1-1-3, Marunouchi, Chiyoda-ku
Land Space	5,495.49m ²	3,441.35m ²	6,893.71m ²	3,654.72m ²	3,983.83m ²
Total Floor Space	62,949.13m ²	26,372.92m ²	74,379.30m ²	49,295.96m ²	36,556.94m ²
Structure	SRC	SRC	S/SRC	S	SRC
Floors	18F/B4F	15F/B2F	25F/B4F	29F/B4F	16F/B4F
Completion Date	June 1974	July 1970	November 1978	July 1971	February 1974
Area Classification	Commercial district	Commercial district	Commercial district	Commercial district	Commercial district
Current FAR (extra)	1300%	1300%	1300%	900%	1300%
Disposition Date	February 2006	March 2007	April 2008	March 2009	May 2009
Disposition Price	91.0 billion yen	41.9 billion yen	162.0 billion yen	Just less than 80.0 billion yen	115.5 billion yen
Price/Tsubo (of land)	54.7 million yen	40.2 million yen	106.4 million yen	72.4 million yen	95.8 million yen
Scope of Transaction	Proprietary ownership	Proprietary ownership	Land: Proprietary ownership (Co-ownership ratio 73%)	Proprietary ownership	Proprietary ownership
Scope of Transaction	Proprietary ownership		Building: Compartmentalized ownership	Frophetary ownership	
Seller	Nippon Building Fund Inc.	Japan Real Estate Investment corporation	Resona Bank, Limited	Asahi Mutual Life Insurance Co.	American International Underwriters Corporation
Buyer	Mitsui Fudosan	Mitsubishi Estate	Otemachi Development TMK	Tokiwabashi Investment TMK	Nippon Life insurance

State of Resona Maruha Building (TOKYU REIT's Ownership Interest) at Time of Transaction

Date	End of 5th Fiscal Period (ended January 31, 2006)	End of 7th Fiscal Period (ended January 31, 2007)	End of 9th Fiscal Period (ended January 31, 2008)	End of 11th Fiscal Period (ended January 31, 2009)	End of 12th Fiscal Period (ended July 31, 2009)
Appraisal Value at End of Period	26.1 billion yen	29.6 billion yen	36.3 billion yen	34.6 billion yen	31.6 billion yen

Source: Prepared by Tokyu REIM based on information from public data.

Disposition of Ryoshin Harajuku Building

1. Summary

- Disposition Price: 8,400 million yen
 - Book Value: 15,567million yen (expected) (amount of difference from disposition price: -7,167million yen)
 - Acquisition Price: 15,356 million yen (acquired on June 27, 2008;
 - acquired additional ownership on October 3, 2008)
- Purchaser: Japan Prime Realty Investment Corporation
- Schedule: Disposition contracted on December 24, 2009 and to be closed on December 25, 2009
- 2. Background
 - Falling appraisal value
 - Risk of application of impairment accounting loss and corresponding decrease in investment unit price
- 3. Undertakings after Acquisition
 - Changed to complete ownership (acquired 95.74% ownership and then acquired the other compartmentalized owners' portions on October 3, 2008)
 - Dissolved compartmentalized owners' association (reduced management work)
 - Leasing

(improved occupancy from 71.8% (at the time of acquisition) to full occupancy)

- Reduced building maintenance costs
- 4. Disposition
 - From a conservative standpoint, deemed that reducing risk of application of impairment accounting loss would be best in terms of protection of unitholder value and recovery of investment unit price
 - In pursuit of maximization of disposition price and certainty of disposition, accept bid for tender price and intention for acquisition from only potential buyers that boast high creditworthiness



TOKYU RE

Revision to Performance Forecasts

TOKYU RE T

		Forecasts for 13th Fiscal Period (ending January 31, 2010)	Forecasts for 14th Fiscal Period (ending July 31, 2010)
Distribution	per unit forecast as of September 11, 2009	13,800 yen	13,100 yen
	Impact of capital gain from Resona Maruha Building (Note)	+107,516 yen	_
	Impact of capital loss from Ryoshin Harajuku Building (Note)	-42,516 yen	_
	Impact of operating income from property leasing activities due to disposition of Resona Maruha Building	-290 yen	-3,043 yen
Causes	Impact of operating income from property leasing activities due to disposition of Ryoshin Harajuku Building	-190 yen	-1,000 yen
variation	Impact of operating income from property leasing activities due to adjustment for date of value estimate	+302 yen	+104 yen
	Impact of lower interest on loans	+51yen	+41 yen
	Impact of decrease in investment management fees	+23 yen	+551 yen
	Impact of other expenses revision	-196 yen	+247 yen
Distribution	per unit forecast as of December 24, 2009	78,500 yen	10,000 yen

(Note) The impact of capital gain/loss includes the impact of various costs associated with the disposition.

LTV at end of period (based on total assets; based on appraised value) announced on September 11, 2009	44.8% ; 46.2%	44.9% ; 45.9%
LTV at end of period (based on total assets; based on appraised value) announced on December 24, 2009	42.6% ; 44.3%	45.0% ; 46.5%
Cash and cash equivalents at end of period announced on December 24, 2009	52,747 million yen	41,224 million yen

* LTV at end of period (based on total assets) = Interest-bearing debt at end of period (forecast) ÷ Total assets at end of period (forecast)

LTV at end of period (based on appraised value) = (Interest-bearing debt at end of period (forecast) + Security deposits and guarantee money without reserved cash at end of period (forecast)) ÷ (Appraisal value at end of period (forecast) + Cash and cash equivalents at end of period (forecast))

Based on revision to performance forecasts (The assumption to retain most of the funds collected accompanying the disposition as cash on hand, neither additional acquisition nor disposition of properties

	14th Fiscal Period (ending July 31, 2010)
Distribution per unit forecast as of December 24, 2009	10,000 yen
Occupancy Rate (not including new lease contract)	94.8%

Case A (40.0 billion yen property acquisition with no disposition of properties) (This case is for convenience and it doesn't mean there are specific plans of acquisition.)

		14th Fiscal Period (ending July 31, 2010)
Cause of variation	40.0 billion yen (NCF yield: 5.0%, NOI yield: 5.2%) property acquisition in 14th Fiscal Period (End of March, 2010)	+3,100 yen
Distribution	per unit in the event that the case is implemented	13,100 yen
LTV at end	of period (based on total assets; based on appraised value)	44.9% ; 46.4%

Case B (40.0 billion yen loan repayment, neither additional acquisition nor disposition of properties)

(This case is for convenience and it doesn't mean there are specific plans of repayment.)

			14th Fiscal Period (ending July 31, 2010)
Cause of		billion yen (average interest rate: 1.5%) loan repayment in the beginning of 14th Fiscal d (early February 2010)	-300yen
variation		Impact of lower interest by repayment	+1,644yen
		Impact of penalty with advanced repayment loans	-1,944yen
Distribution per unit in the event that the case is implemented		9,700yen	
LTV at end	of peri	32.5% ; 34.6%	

Aim for higher EPS and ROE through property acquisitions

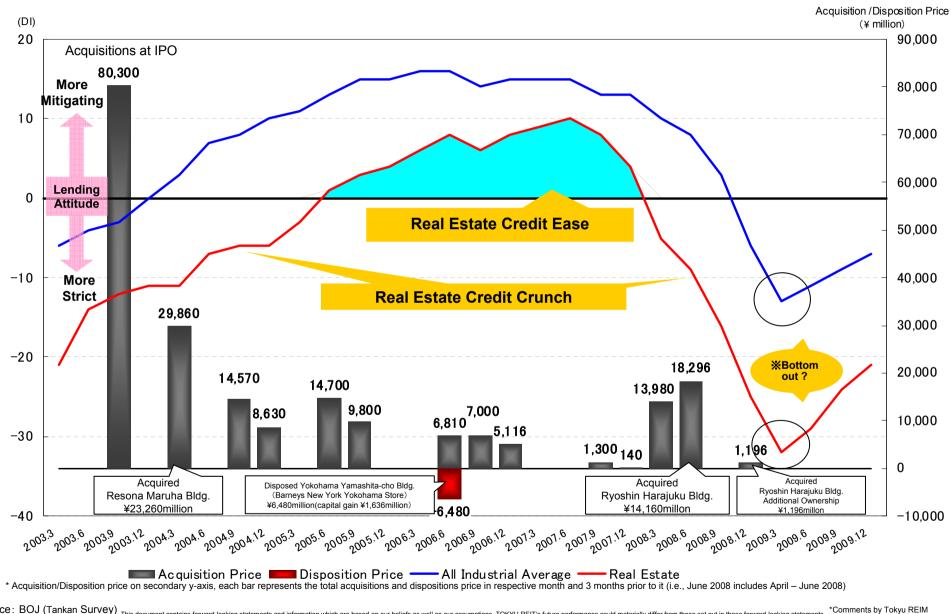
* This page represents the view of Tokyu REIM

TOKYU RET

2009/12/24 prepared

This document contains forward-looking statements and information which are based on our beliefs as well as our assumptions. TOKYU REIT's future performance could materially differ from those set out in these forward-looking statements We do not undertake the accuracy or reliability of forward-looking statements contained herein. Also the information contained in this document is unaudited and we do not undertake its accuracy or reliability

Lending Attitude of Financial Institutions & TOKYU REIT's Acquisition Timing of Properties (Before disposition of properties) **TOKYU REIT**



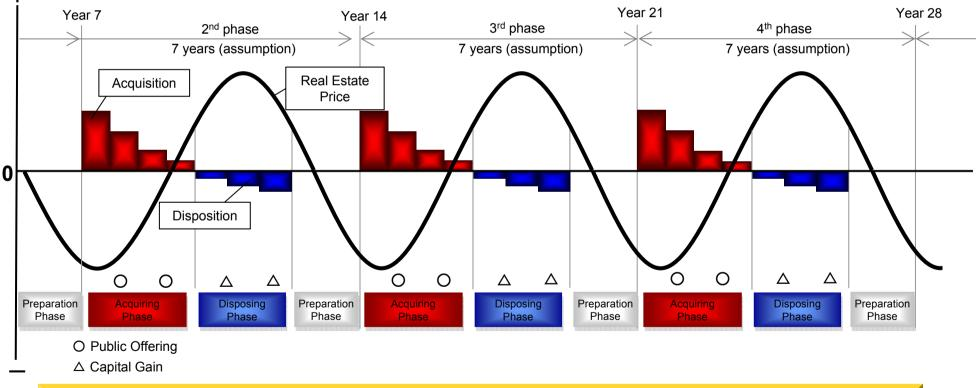
Source: BOJ (Tankan Survey) 2009/12/24 prepared
We do not undertake the accuracy or reliability of forward-looking statements and information which are based on our beliefs as well as our assumptions. TOKYU REIT's future performance could materially differ from those set out in these forward-looking statements.
*Comments by Tokyu REIM
We do not undertake the accuracy or reliability of forward-looking statements contained herein. Also the information contained in this document is unaudited and we do not undertake its accuracy or reliability.

Long-term Investment Management of TOKYU REIT (Announced on September 14, 2009)



Value & Contrary

Focusing on circularity of real estate price, TOKYU REIT secures capital gain while interchanging properties, and achieve improvement of both portfolio quality (rejuvenating average age of property) and adjusted ROE



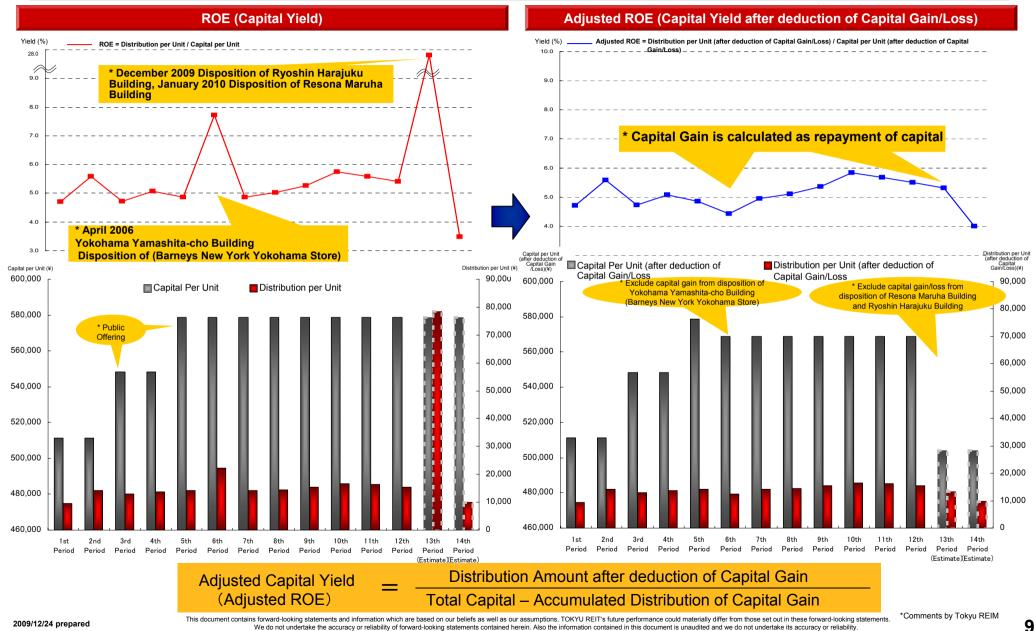
Develop a new investment management strategy for the future, leveraging the recent transactions and other management track record and experience we have accumulated since our IPO

* This page represents the view of Tokyu REIM

2009/12/24 prepared

This document contains forward-looking statements and information which are based on our beliefs as well as our assumptions. TOKYU REIT's future performance could materially differ from those set out in these forward-looking statements. We do not undertake the accuracy or reliability of forward-looking statements contained herein. Also the information contained in this document is unaudited and we do not undertake its accuracy or reliability.

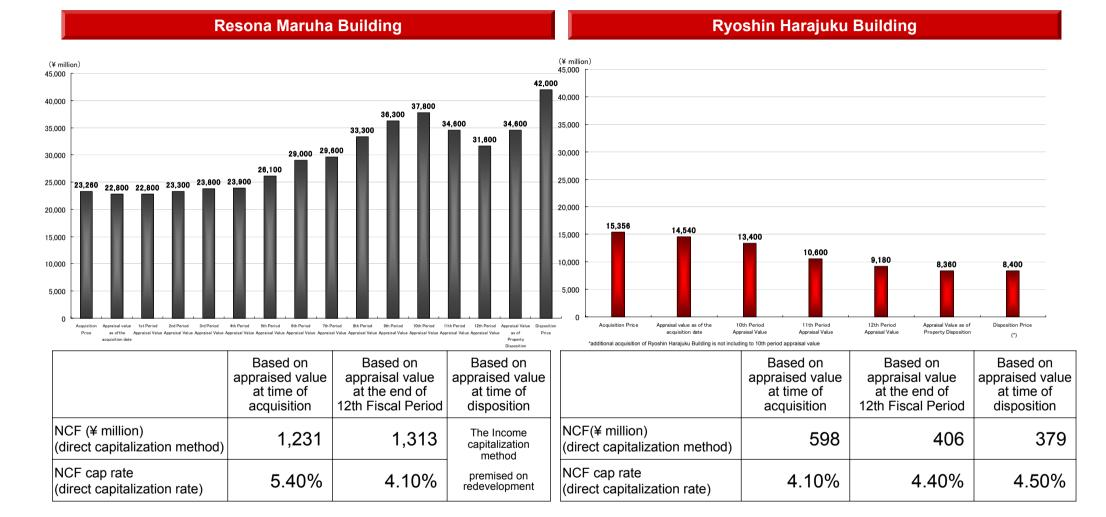
ROE (Capital Yield) and TOKYU RE T Adjusted ROE (Capital Yield after deduction of Capital Gain/Loss)



2009/12/24 prepared

We do not undertake the accuracy or reliability of forward-looking statements contained herein. Also the information contained in this document is unaudited and we do not undertake its accuracy or reliability

Changes in Appraisal Value for the Two Properties



*Large disparity from disposition price due to presence of values that cannot be incorporated in the appraisal

*Assumed to be 34,000 yen per month *tsubo* at time of acquisition, but fell to 26,000 yen at end of 12th fiscal period (end of July 2009)

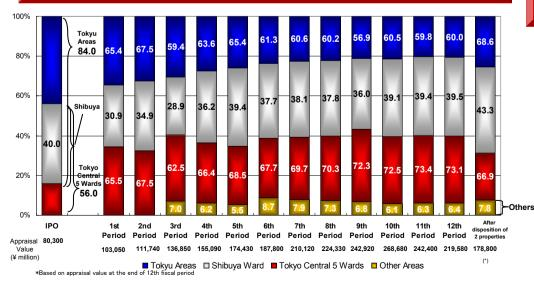
*Comments by Tokyu REIM

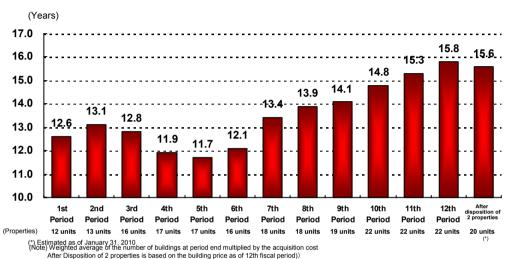
This document contains forward-looking statements and information which are based on our beliefs as well as our assumptions. TOKYU REIT's future performance could materially differ from those set out in these forward-looking statements We do not undertake the accuracy or reliability of forward-looking statements contained herein. Also the information contained in this document is unaudited and we do not undertake its accuracy or reliability.

Portfolio Overview (After Disposition of Two properties) **TOKYU REIT**



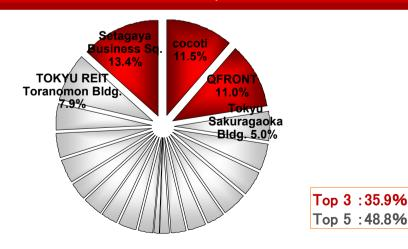
Area (Based on Appraisal Value at End of Period)





After Disposition of 2 properties is based on the built (Note) Not including Shonan Mall Fill (sokochi)

Property Concentration (based on appraisal value as of July 31,2009)



2009/12/24 prepared

This document contains forward-looking statements and information which are based on our beliefs as well as our assumptions. TOKYU REIT's future performance could materially differ from those set out in these forward-looking statements We do not undertake the accuracy or reliability of forward-looking statements contained herein. Also the information contained in this document is unaudited and we do not undertake its accuracy or reliability.

Weighted Average Years Built

Disclaimer

- This document is solely intended to provide information and is not intended to solicit securities or special product transactions.
- In addition to information on TOKYU REIT, Inc. ("TOKYU REIT"), this document includes charts and data prepared by Tokyu Real Estate Investment Management Inc. (the "Investment Management Company") based on data/index and other information released by third parties. Also, analyses, judgments and other views of the Investment Management Company on such information at the moment are included in this document.
- The Investment Management Company is a financial instruments dealer under the Financial Instruments and Exchange Law (Kanto Financial Bureau (Kin-sho) No. 360).
- The information contained in this document is not audited and there is no assurance regarding the accuracy and certainty of the information. Analyses, judgments and other non-factual views of the Investment Management Company merely represent views of the Investment Management Company as of the preparation date. Different views may exist and the Investment Management Company may change its views in the future.
- Numbers for the same item may be different from other disclosure materials due to difference in rounding.
- Although much attention has been paid to the inclusion of all relevant information in this document, there may be errors and omissions.
- TOKYU REIT and the Investment Management Company assume no responsibility for the accuracy of data, indexes and other information released by third parties.
- This document includes forward-looking statements about TOKYU REIT's future performance, but these statements do not guarantee its future performance.